## Step-by-step: the path from COBOL to mobile

Creating an Air Miles Calculator demo in Visual COBOL

START 📀

 121

## THE MOVE TO MOBILE STARTS HERE

A step-by-step guide to developing mobile apps using Visual COBOL

If you think mobile is beyond the capabilities of COBOL technology, think again – it's easy to embrace mobile technology with Visual COBOL using this simple step-by-step guide.

As developers, we have to act fast to keep up with end user demands, one being the growth in mobile use, and the corresponding demand for mobile access to applications. With Visual COBOL, delivering great mobile apps doesn't have to be complicated. Follow this guide, download the sample code provided, and see how you can develop a new mobile application based on your existing COBOL code.

We've documented the process to show you just how easy it can be.



**Get started now** See the step-by-step guide



## 1. Decide what you need to mobilize

1 of 3

Step 4

Step 7

Step 2

Step 9

Step 1

#### Mobile is now a must-have

It wasn't so long ago that mobile support was considered a 'nice-to-have' option for your application. Today, mobile is fast becoming a must-have for applications. Simply leaving it out of your next product release may not be something you can afford to do.

So where do you begin? It needn't be a daunting prospect – your existing COBOL applications contain vast amounts of functionality that you can expose as services for a mobile application. There's no need to develop a complete new set of capabilities – just use what already works well as the basis of your new mobile application. The toughest job is deciding which parts of your current application you want to give a mobile facelift. It's best to consider the overall application experience as it stands today, and look for functionality that will be of most value to a mobile user. That might be a reporting function, a booking system – whatever is most useful and works well within a typical mobile interface. Do start simply: a small but useful piece of code can be used to build a pattern for future expansion.



## 1. Decide what you need to mobilize

Step 4

Step 3

Step 1

Step 2

2 of 3

Step 5

>

Step 6

Step 7

Step 8

Step 9

aircode.	cbl - No	otepad					
File Edit	Forma	t View Help					
	pro	gram-id. aircode					
	select airfile assign airfile-name organization indexed record key is f-code with no duplicates file status is fstat access dynamic.						
	fd 01	a division. airfile. f-rec. y "airrec.cpy" re	eplac	ing ==(prefix)== by ==f==.			
	worl 01	king-storage sect fstat. 03 fstat-1 03 fstat-2x. 05 fstat-2		pic 9.			
	01	user-input airport1 airport2 airport-found	pic pic pic				
4	01	airport	pic	x(5).			
					Ln 140, Col 39		

The first step in getting from COBOL to mobile is deciding which parts of your current app you want to give a mobile facelift. Here's a simple COBOL program to get us started. It uses an indexed data file for persistent storage.



## 1. Decide what you need to mobilize

aircode.	cbl - Notepad
File Edit	Format View Help
	01 a2-rec. copy "airrec.cpy" replacing ==(prefix)== by ==a2==.
	<pre>procedure division. main section. perform open-airfile perform until exit display "Enter 1 or 2 airport codes, enter to exit:" accept user-input unstring user-input delimited by space into airport1, airport2 if airport1 = spaces exit perform end-if</pre>
	if airport2 not = spaces perform distance-between-airports else perform lookup-one-airport end-if end-perform perform close-airfile goback.
	lookup-one-airport section. move airport1 to airport perform find-airport
*	P.I.
	Ln 20, Col 33

And all the business logic is contained within the procedure division.





## 2. Decide if it's an HTML5 or native application

1 of 1

Step 4

Step 9

Step 7

Step 2

#### The pros and cons

There are several ways you can create a mobile application: two of the most common are writing a native app for the device (such as an iPhone app), or creating an HTML5 application that can be accessed using the device's web browser. There are pros and cons to either approach. Usually, native apps offer a richer user experience on the device, but while an HTML5 app might not be able to offer quite the same look and feel as a native app, it makes up for it in portability – HTML5 applications can be accessed from a wide variety of different devices allowing you to deliver a mobile user experience across multiple devices, much faster.

In our demo, we're going to use HTML5 to target multiple mobile devices. Since we're using web services to access the serverside COBOL applications, you can reuse the same web services to write a native app if you choose to.



## 3. Identify the COBOL code

Step 3

Sten 4

Step 1

Step 7



Once you've decided on the key functions, isolate this code from the rest of the main application. You might need to strip away code to achieve this, especially if there is an existing user interface in place. Now is also a good time to identify any application dependencies since these must be available too (or deleted out of the code if not required).

Your goal is to arrive at a callable API that provides access to discrete functions for your mobile application. Your existing application may already have this API architecture in place, in which case you won't need to worry about this. Otherwise, look to bring your application functionality together under a single program or series of programs that can be called directly to provide the results. Remember, web services are generally stateless architectures – so you should treat every invocation as the initial program call and initialize elements, such as data items and opening files, as you need them. SOA approaches like REST pass state between client and server within the HTTP request, allowing you to pick up from where you last left off for any given user request. You can also take care of these aspects later on from the comfort of an IDE.

You may also be wondering how to keep data and data files separate from another user request. Visual COBOL actually provides call containers (we call them run units) which run your procedural COBOL programs in isolation from the same set of programs that may be supporting another user's request.



## 3. Identify the COBOL code

<

Step 4

Step 1

Step 2

Step 3

>

Step 6

Step 7

Step 8

Step 9

2 of 3 –

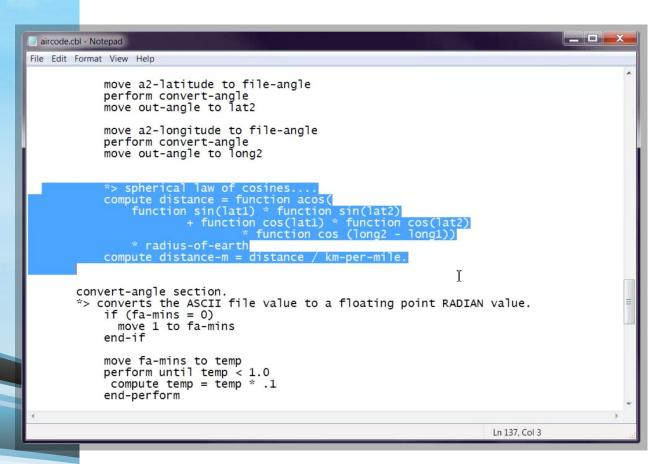
Step 5

aircode.cbl - Notepad	
File Edit Format View Help	
move a2-latitude to file-angle perform convert-angle move out-angle to lat2	A)
move a2-longitude to file-angle perform convert-angle move out-angle to long2 ï	
<pre>* *&gt; spherical law of cosines compute distance = function acos(     function sin(lat1) * function sin(lat2)         + function cos(lat1) * function cos(lat2)</pre>	
convert-angle section. *> converts the ASCII file value to a floating point RADIAN if (fa-mins = 0) move 1 to fa-mins end-if	N value.
move fa-mins to temp perform until temp < 1.0 compute temp = temp * .1 end-perform	
4	¥.
	Ln 20, Col 33

You need to identify the core COBOL business logic which represents the underlying functional capability you wish to make accessible to mobile user – then isolate this business logic from the rest of the main COBOL application.



## 3. Identify the COBOL code



This is a formula that calculates two points on the earth's surface. The data file used by the program contains a list of airports and their locations. So it can tell you how far apart one airport is from another.

 Step 1
 Step 3
 Step 4
 Step 5
 Step 6
 Step 7
 Step 8
 Step 9



## 4. Select the right tools for your architecture



### Java or .NET based infrastructure

The next stage is thinking about the architecture of your application and the tools you'll need to do the job. First you need to decide whether to base the application on a Java or .NET based infrastructure (you may already have an in-house standard defined). Either way, Visual COBOL enables you to compile your COBOL API directly to Java byte code or Microsoft Intermediate Language so it can run directly inside either the Java Virtual Machine or the .NET CLR.

This means you can draw on tools in JVM and .NET to enhance your mobile application – here is what you'll need:

### A web server or application server

The mobile client will be sending HTTP requests to the COBOL system and these need to be processed and returned as HTML web pages for the client's mobile browser. If you're a Java-based company and already have a Java App Server available, use the Java App Server, or consider an open source solution such as Tomcat. [Link to: http:// tomcat.apache.org] If your architecture preference is .NET you'll need Microsoft IIS installed. If you don't have IIS installed, Visual Studio includes a limited version you can use to get started.

#### Portability

By choosing to build an HTML5 application, the challenge of portability moves from the device into the browser. While HTML5 offers good coverage, we still need to think about JavaScript for web programming. Fortunately, it's a problem the software industry has addressed – there are now plenty of portable JavaScript libraries you can use. In this example, we're utilizing a popular framework called jQuery. The jQuery Mobile extensions will provide us not only with a portable JavaScript library, but also a rich, touchresponsive user experience for the end users.

#### AJAX & JSON

The HTML5 application will need to communicate with a server-side COBOL service which we'll enable using web services. Web service requests are achieved using Asynchronous JavaScript and XML (or AJAX for short). The content of the request will be transmitted using JavaScript Object Notation (or JSON for short). APIs for both of these capabilities are available within the jQuery framework.



## 5. Fire up your IDE of choice

1 of 3

Step 5

Step 6

Step 7

Step 8

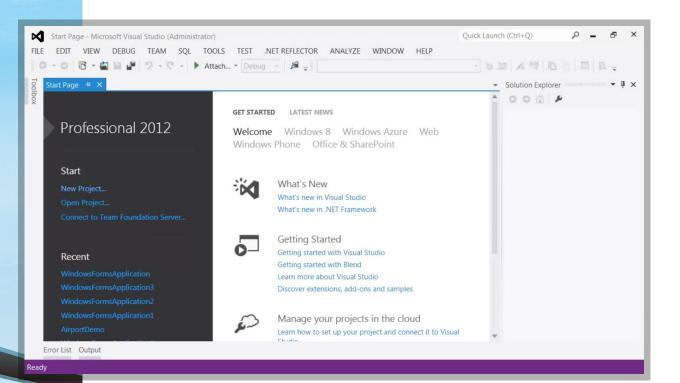
Step 9

Step 3

Step 2

Step 1

Step 4

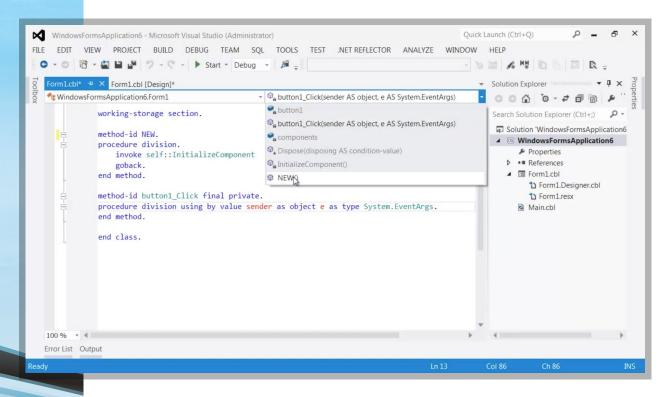


Now you can take advantage of the new features .NET and JVM offer. This is Microsoft's Visual Studio IDE which is used by millions of developers worldwide – and you can use it for COBOL development too. Alternatively, you can choose Eclipse as your IDE.

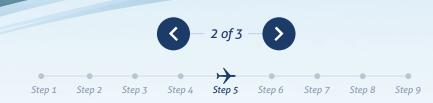
You can expect efficient development features like IntelliSense or Content Assist, error markers, fast navigation and a wealth of other tools customized for COBOL development – all inside what has become the industry standard for software development on Windows, Unix and Linux.



## 5. Fire up your IDE of choice

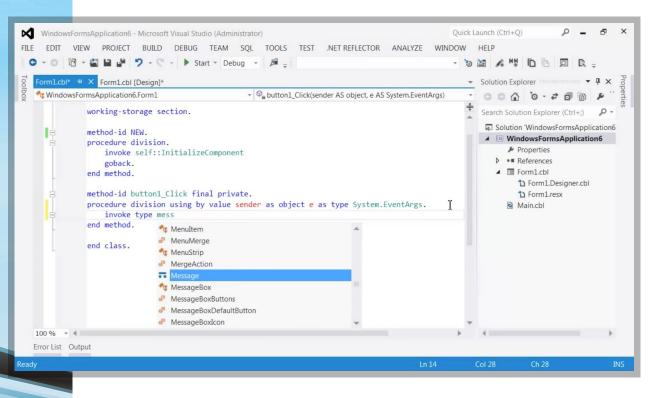


You can see the Editor is specifically designed for COBOL development, with syntax colorization, the ability to jump to locations in the code base using a mouse click, and dozens of other features which bring COBOL development into the modern age.

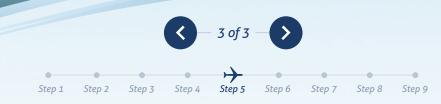




## 5. Fire up your IDE of choice



The IDE also prompts you with coding suggestions that help you write code faster and with greater accuracy.





## 6. Compile the code in your IDE

1 of 4

Step 5

Step 1

Step 2

Step 3

Step 4

Step 6

Step 7

Step 9

Step 8

\_ **D** X Administrator: Visual COBOL Command Prompt (32-bit) - aircode.exe C:\airport>cobol aircode.cbl ilgen ; Micro Focus COBOL Version 2.2.00244 Copyright (C) Micro Focks 1984-2013. All rights reserved. Checking complete with no errors C:\airport>aircode.exe Enter 1 or 2 airport codes, enter to exit: lhr sfo LHR Heathrow United Kingdom Lat:+051.004775 Lon:-000.461389 SFO San Francisco Intl Lat:+037.618972 Lon:-122.037488 United States Distance: 8,616 km 5.354 miles Enter 1 or 2 airport codes, enter to exit:

> Using the COBOL application code you previously identified to provide the API, you can now create a project in the IDE, and compile your code for .NET using Visual Studio or JVM in Eclipse. In most cases, your procedural COBOL code can compile quite simply without any changes.



## 6. Compile the code in your IDE

<

Step 4

Step 1

Step 2

Step 3

>

Step 6

Step 7

Step 8

Step 9

2 of 4 –

Step 5

📷 run	X
	*
C:\airport>cobol aircode.cbl int() ;	
Micro Focus COBOL	
Version 2.2.00244 Copyright (C) Micro Focus 1984-2013. All rights reserved.	
* Checking complete with no errors - starting code generation	
* Generating aircode	=
* Data: 1600 Code: 3536 Literals: 704	
C:\airport>run aircode.int	
Enter 1 or 2 airport codes, enter to exit:	
LHR Heathrow	
United Kingdom Lat:+051.004775 Lon:-000.461389	
Enter 1 or 2 airport codes, enter to exit:	
LHR SFO	
LHR Heathrow	
United Kingdom Lat:+051.004775 Lon:-000.461389	
SFO San Francisco Intl	
United States Lat:+037.618972 Lon:-122.037488	
Distance: 8,616 km 5,354 miles	
Enter 1 or 2 airport codes, enter to exit:	

Our application uses a primitive character-based user interface, which is very common for COBOL systems. It will be revamped later in this process. By typing in LHR for Heathrow and SFO for San Francisco, the program calculates the distance between these two airports.



## 6. Compile the code in your IDE

3 of 4

Step 5

Step 1

Step 2

Step 3

Step 4

Step 6

Step 7

Step 9

Step 8

Administrator: Visual COBOL Command Prompt (32-bit) - aircode.exe C:\airport>cobol aircode.cbl ilgen ; Micro Focus COBOL Version 2.2.00244 Copyright (C) Micro Focks 1984-2013. All rights reserved. Checking complete with no errors C:\airport>aircode.exe Enter 1 or 2 airport codes, enter to exit: lhr sfo LHR Heathrow Lat:+051.004775 Lon:-000.461389 United Kingdom SFO San Francisco Intl United States Lat:+037.618972 Lon:-122.037488 5.354 miles Distance: 8,616 km Enter 1 or 2 airport codes, enter to exit:

Now we want to tidy up the interface and access the application from a mobile device. To do that you would usually have to write a new program in C+ or VB for .NET or Java for JVM. But even though our program is written in COBOL, we can compile it for .NET just by changing a compiler directive to ilgen – which generates Microsoft Intermediate Language. So we now have a .NET assembly which we can run and check.



## 6. Compile the code in your IDE

	📾 Administrator: Visual COBOL Command Prompt (32-bit) - "\Program Files (x86)\Java\jdk1.7.0_04\bin\java.exe" aircode					
	C:\airport>cobol aircode.cbl jvmgen ; Micro Focus COBOL					
	Version 2.2.00244 Copyright (C) Micro Focus 1984-2013. All rights reserved. * Checking complete with no errors					
	C:\airport>dir aircode.class Volume in drive C has no label. Volume Serial Number is 66D7-9042					
I	Directory of C:\airport					
	31/10/2013 14:52 6,601 aircode.class 1 File(s) 6,601 bytes 0 Dir(s) 287,687,131,136 bytes free					
l	C:\airport>"\Program Files (x86)\Java\jdk1.7.0_04\bin\java.exe" aircode Enter 1 or 2 airport codes, enter to exit: lhr sfo					
	LHR Heathrow United Kingdom Lat:+051.004775 Lon:-000.461389 SFO San Francisco Intl					
	United States Lat:+037.618972 Lon:-122.037488 Distance: 8,616 km 5,354 miles					
	Enter 1 or 2 airport codes, enter to exit:					

You can do the same for Java too, just by changing a compiler directive to jvmgen which generates a Java class which we can run using JVM. So Micro Focus COBOL compiler technology allows deployment to .NET or JVM platforms, without any rewrite to the original COBOL code.



Step 1

Step 2

Step 3

Step 4

Step 5

Step 6

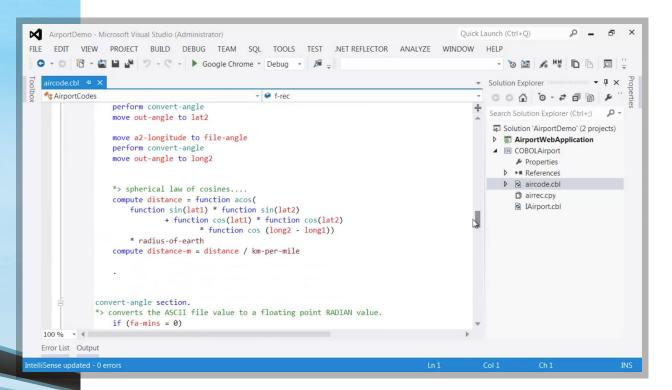


### 7. Create the airport application user interface

Step 7

Step 8

Step 9



This project in Visual Studio includes our airport program. The user interface will be built using HTML5. Both Eclipse and Visual Studio provide HTML design tools to help you build your application UI. There are several alternatives to the standard designers available that allow you to build a UI based on a specific device form factor (the form factor of a mobile refers to its size, shape, input mechanism, screen resolution, colour palette and much more). The decision is yours as to which developer toolset you choose – once you have decided you need to export the HTML into your Eclipse or Visual Studio project.



### 7. Create the airport application user interface

AirportDemo - Mi	crosoft Visual Studio (Administrator) Q	Juick L	aunch (Ctrl+C	D	ρ.	- 8	×
FILE EDIT VIEW	PROJECT BUILD DEBUG TEAM SQL TOOLS TEST .NET REFLECTOR ANALYZE WINDO	W	HELP				
G - O 📅 - 🖀	💾 🚰 🦻 - 🔇 - 🕨 Google Chrome - Debug - 🔎 🚽			e 🔊 Mộ	D	同	Ŧ
aircode.cbl + ×		-	Solution Exp	olorer		<b>▼</b> ₽ 3	Prop
AirportCodes	* 🤗 f-rec	*	006	· 0 · 4	(2) d	PD	:
	perform convert-angle move out-angle to lat2	+	Search Solu	tion Explore			es .
	<pre>move a2-longitude to file-angle perform convert-angle move out-angle to long2</pre>		Air	portWebAp Properties References App Data			
	<pre>*&gt; spherical law of cosines compute distance = function acos(    function sin(lat1) * function sin(lat2)</pre>		<b>▲</b> :⊕ ; ▷	css Scripts AirportSvc.sv AirportSv default.htm			
	<pre>* radius-of-earth compute distance-m = distance / km-per-mile .</pre>			Properties			
	<pre>nvert-angle section. converts the ASCII file value to a floating point RADIAN value. if (fa-mins = 0)</pre>	~	Þ 0	References aircode.cbl airrec.cpy (Airport.cbl			
100 % 🔹 🖣		þ.	9				
Error List Output							
This item does not suppo	rt previewing Ln 1		Col 1	Ch 1			INS

This is another project in Visual Studio which contains a C# program and HTML5. This uses the COBOL program to provide all the backend functionality. The HTML 5 pages also use a JavaScript library (jQuery) to create a web app that runs in a browser and gives access to the application from mobile devices that support HTML5.





### 7. Create the airport application user interface

		Airport Demo		
	Home		Restart	
1st Airport Code (e.g. LHR)	LHR - Heathrow			
and Nimort Code (e.e. COE)				
2nd Airport Code (e.g. SOF)	SFO - San Francisco Inti			
6				
Submit				
Distance (Km) 8616				
Distance (Km) 8616	d Kingdom			
Distance (Km) 8616	d Kingdom t - United States			
Distance (Km) 8616	d Kingdom t - United States			
Distance (Km) 8616	d Kingdom t - United States			
	d Kingdom t - United States			
Distance (Km) 8616	d Kingdom t - United States			
Distance (Km) 8616	d Kingdom t - United States			
Distance (Km) 8616	d Kingdom t - United States			
Distance (Km) 8616 LHR - Heathrow airport - United SFO - San Francisco Inti airport				
Distance (Km) 8616	d Kingdom t - United States			
Distance (Km) 8616 LHR - Heathrow airport - United SFO - San Francisco Inti airport				
Distance (Km) 8616 LHR - Heathrow airport - United SFO - San Francisco Inti airport	EUROPE			
Distance (Km) 8616 LHR - Heathrow airport - United SFO - San Francisco Inti airport				

Step 1 Step 2 Step 3 Step 4 Step 5 Step 6 Step 7 Step 8 Step 9

This is the completed interface with two new entry fields. As you type into them, the C# web service is being called by the browser to retrieve the list of matching airport codes. Since we know longitude and latitude, we can also provide a map of the two points.



### 8. Create a simple COBOL web service and deploy

### Create a simple COBOL web service

It's now time to build the web service itself. This is a thin layer of code that will receive an incoming request and invoke the COBOL program to perform the real business processing. You can use Java or a .NET language such as C# to implement the web service API. Calling the COBOL code from Java or C# is easy now that COBOL is compiled using the same basic building blocks as used in other languages. It's easy to integrate the two together – but you'll need to think about multi-user access.

COBOL programs are still procedural code, so we need to make sure that they can handle simultaneous access by many users at once. Fortunately, there's no need to re-architect your code, you can use the run unit container support within Visual COBOL to isolate one user web service call from another.





## 8. Create a simple COBOL web service and deploy

<

Step 4

2 of 2

Step 5

Step 6

Step 7

Step 8

Step 9

AirportDemo - Microsoft Visual Studio (Administrator)	Quick Launch (Ctrl+Q)
FILE EDIT VIEW PROJECT BUILD DEBUG TEAM SQL TOOLS TEST .NET REFLECTOR ANALYZE WIND	DOW HELP
💿 🕆 💿 📅 👻 🔐 🤔 🦈 - 💎 - 🕨 Google Chrome 🔹 Debug 🕞 🔎 🚑	- 19月1日日日日日
AirportSvc.svc.cs + × aircode.cbl	✓ Solution Explorer
AirportSvc.svc.s + × aircode.cbl	· · · · · · · · · · · · · · · · · · ·
AirportCodes ap = new AirportCodes(); return ap.GetMatches(text, 10);	
} [OperationContract]	Solution 'AirportDemo' (2 projects)
[WebGet(ResponseFormat = WebMessageFormat.Json)]	Properties     References
public int GetDistance(string airport1, string airport2)	App_Data
{	
<pre>AirportCodes ap = new AirportCodes(); airport1 = airport1.ToUpper(); airport2 = airport2.ToUpper();</pre>	
<pre>return ap.GetDistance(airport1, airport2);</pre>	Global.asax
}	🖾 plane.jpg
	Web.config
[OperationContract]	COBOLAirport     Properties
[WebGet(ResponseFormat = WebMessageFormat.Json)]	References
<pre>public Details[] GetDetails(string airport1, string airport2) {</pre>	aircode.cbl     airrec.cpy
100 % - 4	IAirport.cbl
Error List Output	
Ready Ln 1	Col 1 Ch 1 INS

The C# code provides a simple web service that allows the browser running on the device to dynamically update the page with data from the COBOL program running on the web server.

To deploy, you connect the user interface with the web service using AJAX calls. Whenever the user clicks a button or types a character into an input field, AJAX calls are being sent from the client to the server-side COBOL program to populate the UI with results received from the COBOL application.



# 9. Test the mobile app

Step 1

Step 2

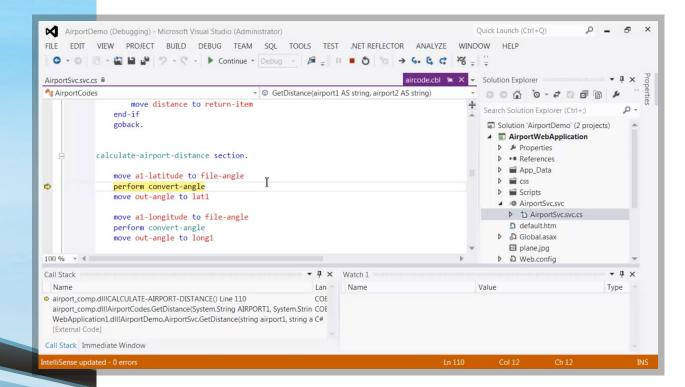
Step 3

Step 4

Step 5

Step 6

Step 7



When it's time to debug the application, a breakpoint can be set in the IDE and you can step through the code from C# into the backend COBOL program.

#### WHAT NEXT?

 $\rightarrow$ 

Step 9

Step 8

<u>Watch the video</u> showing how we built the app

Get started! **Take a free Visual COBOL trial** and download the application code